SH Diana

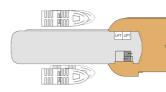
The largest 5-star ship in our fleet, SH Diana (named after the Roman goddess of light, the moon, hunting and the wilderness) is elegant, spacious and built to explore the world, from the Mediterranean and Africa to the Polar Regions.

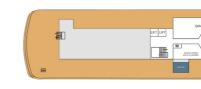
Stateroom	Category:

Oceanview D4:	6 (18m²)
Oceanview M4:	14 (18m²)
Balcony D5:	12 (18m²)
Balcony M5:	25 (18m ²)
Balcony D6:	29 (18m ²
Junior Suite:	4 (24m²)
Suite:	4 (30m ²)
Premium Suite:	2 (30m²)


-

Ship Specification:		
Guest Capacity	209	
Staff	141	
No. of Decks	9	
Staterooms	96	
Length	409.7ft (124.9m)	
Breadth	79.7ft (24.3m)	
Gross Tonnage	12.255	
Service Speed	12.5 knots	
3rd Guest Capacity		
Connecting	\leftrightarrow	Access
Staterooms		
Wheelchair Accessible	ط ⁴ 419, 635	
Staterooms		
Propulsion	Hybrid Diesel	1 to a
	Electric, Polar	1 10
	Class PC6	
Registered	Panama	
Lifeboats	2 (fully closed)	
Zodiacs	14 MK5	-
Tenders	2	

















Deck 8

Gym Sauna Jacuzzi Spa Beauty Salon Bridge

Deck 7

Swimming Pool Pool Bar & Grill Club Lounge Card Room Observation Lounge

Deck 6

Premium Suites Suites Junior Suites Balcony Staterooms Swan's Nest

Deck 5

Balcony Staterooms Junior Suites Suites

Deck 4

Swan Restaurant Reception Oceanview Staterooms Launderette

Deck 3

Marina Deck Zodiac Boarding Basecamp Library Expedition Lab Clinic Laundry



